Declarative Programming

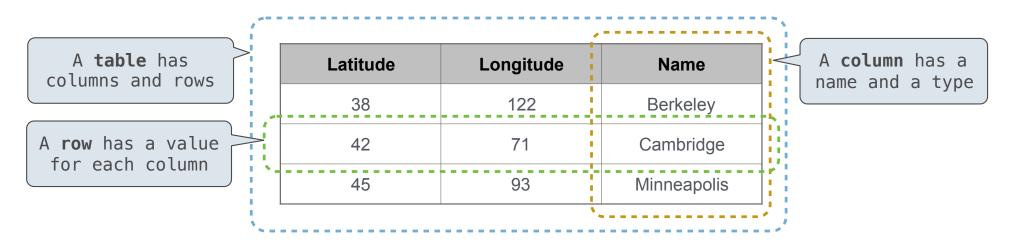
Announcements

Declarative Languages

Database Management Systems

Database management systems (DBMS) are important, heavily used, and interesting!

A table is a collection of records, which are rows that have a value for each column



The Structured Query Language (SQL) is perhaps the most widely used programming language SQL is a *declarative* programming language

Declarative Programming

| In declarative lan g | uages such as SQL a | & Prolog: | Cities: | | |
|--|---------------------|--|-----------|--------|-------------|
| •A "program" is a d | latitude | longitude | name | | |
| •The interpreter fi | 38 | 122 | Berkeley | | |
| In imperative lang u | 42 | 71 | Cambridge | | |
| •A "program" is a d | 93 | Minneapolis | | | |
| •The interpreter ca | | | | | |
| create table cities | s as | | | region | name |
| select 38 as lat: | e union | west coast | Berkeley | | |
| select 42, | 71, | "Cambridge" | union | other | Minneapolis |
| select 45, | 93, | "Minneapolis"; | | other | Cambridge |
| <pre>select "west coast' select "other",</pre> | - | rom cities where longit rom cities where longit | | | |

5

Structured Query Language (SQL)

SQL Overview

The SQL language is an ANSI and ISO standard, but DBMS's implement custom variants
•A select statement creates a new table, either from scratch or by projecting a table
•A create table statement gives a global name to a table
•Lots of other statements exist: analyze, delete, explain, insert, replace, update, etc.
•Most of the important action is in the select statement



Today's theme:

http://awhimsicalbohemian.typepad.com/.a/6a00e5538b84f3883301538dfa8f19970b-800wi

Getting Started with SQL

Install sqlite (version 3.8.3 or later): <u>http://sqlite.org/download.html</u>

Use sqlite online: code.cs61a.org/sql

Selecting Value Literals

```
A select statement always includes a comma-separated list of column descriptions
```

A column description is an expression, optionally followed by as and a column name

select [expression] as [name], [expression] as [name];

union

union

union

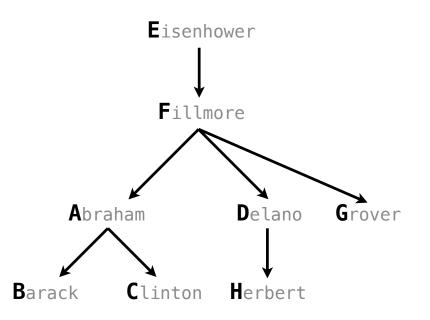
union

union

Selecting literals creates a one-row table

The union of two select statements is a table containing the rows of both of their results

select "delano" as parent, "herbert" as child; union select "abraham" . "barack" select "abraham" , "clinton" select "fillmore" , "abraham" select "fillmore" , "delano" select "fillmore" , "grover" select "eisenhower" , "fillmore";



Naming Tables

SQL is often used as an interactive language The result of a select statement is displayed to the user, but not stored A create table statement gives the result a name

create table [name] as [select statement];

| create | table parent | ts as | |
|--------|--------------|---------|---------|
| select | "delano" as | parent, | "herbe |
| select | "abraham" | , | "barac |
| select | "abraham" | , | "clint |
| select | "fillmore" | , | "abraha |
| select | "fillmore" | , | "deland |
| select | "fillmore" | , | "grove |
| select | "eisenhower | · , | "fillmo |
| | | | |

rt" as child union :k" union on" union am" union 0" union er" union

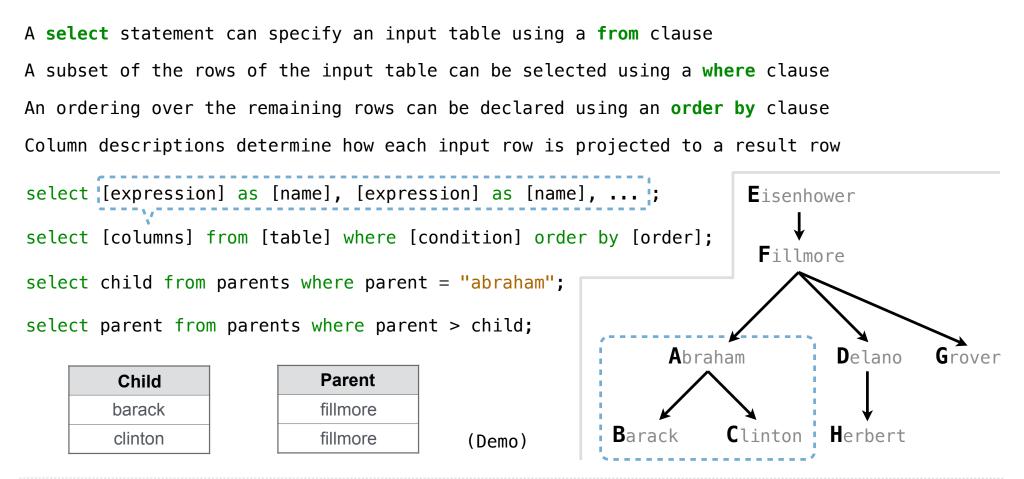
nore";

Parents:

| Parent | Child |
|------------|----------|
| abraham | barack |
| abraham | clinton |
| delano | herbert |
| fillmore | abraham |
| fillmore | delano |
| fillmore | grover |
| eisenhower | fillmore |

Projecting Tables

Select Statements Project Existing Tables



Arithmetic

Arithmetic in Select Expressions

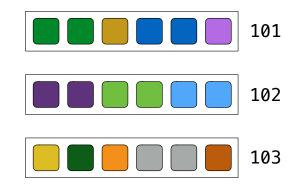
In a select expression, column names evaluate to row values Arithmetic expressions can combine row values and constants

create table lift as select 101 as chair, 2 as single, 2 as couple union select 102 , 0 , 3 union select 103 , 4 , 1;

select chair, single + 2 * couple as total from lift;

| chair | total |
|-------|-------|
| 101 | 6 |
| 102 | 6 |
| 103 | 6 |





Discussion Question

Given the table ints that describes how to sum powers of 2 to form various integers

| select "ze | ero" as | word, | 0 | as | one, | 0 | as | two, | 0 | as | four, | 0 | as | eight | unior |
|------------|---------|--------|---|----|------|---|----|------|---|----|-------|---|----|-------|-------|
| select "or | ne" | ر | 1 | | ر | 0 | | و | 0 | | ر | 0 | | | unior |
| select "tw | vo" | ر | 0 | | ر | 2 | | ر | 0 | | ر | 0 | | | unior |
| select "th | nree" | ر | 1 | | ر | 2 | | و | 0 | | ر | 0 | | | unior |
| select "fo | our" | ر | 0 | | ر | 0 | | و | 4 | | ر | 0 | | | unio |
| select "fi | ive" | ر | 1 | | ر | 0 | | ر | 4 | | ر | 0 | | | unior |
| select "si | ix" | و | 0 | | و | 2 | | ر | 4 | | , | 0 | | | unior |
| select "se | even" | و | 1 | | و | 2 | | ر | 4 | | , | 0 | | | unior |
| select "ei | ight" | ر | 0 | | ر | 0 | | ر | 0 | | ر | 8 | | | unior |
| select "ni | ine" | ۔ ر | 1 | | , | 0 | | ء | 0 | | ر | 8 | ; | | |

(Demo)

(A) Write a select statement for a two-column table of the word and value for each integer

| word | value |
|-------|-------|
| zero | 0 |
| one | 1 |
| two | 2 |
| three | 3 |
| | |

(B) Write a select statement for the **word** names of the powers of two

| word | |
|-------|---|
| one | |
| two | |
| four | |
| eight | |
| | _ |

15