

# **Hog Contest Rules**

- Up to two people submit one entry;
   Max of one entry per person
- Your score is the number of entries against which you win more than 50.00001% of the time
- Strategies are time-limited
- All strategies must be deterministic, pure functions of the players' scores
- Winning entries will receive a paltry amount of extra credit
- The real prize: honor and glory
- See website for detailed rules

#### Fall 2011 Winners

Keegan Mann Yan Duan & Ziming Li Brian Prike & Zhenghao Qian Parker Schuh & Robert Chatham

#### Fall 2012 Winners

Chenyang Yuan Joseph Hui

#### Fall 2013 Winners

Paul Bramsen Sam Kumar & Kangsik Lee Kevin Chen

#### Fall 2014 Winners

Alan Tong & Elaine Zhao Zhenyang Zhang Adam Robert Villaflor & Joany Gao Zhen Qin & Dian Chen Zizheng Tai & Yihe Li

# **Hog Contest Winners**

## Spring 2015 Winners

Sinho Chewi & Alexander Nguyen Tran Zhaoxi Li Stella Tao and Yao Ge

## Fall 2015 Winners

Micah Carroll & Vasilis Oikonomou Matthew Wu Anthony Yeung and Alexander Dai

## Spring 2016 Winners

Michael McDonald and Tianrui Chen Andrei Kassiantchouk Benjamin Krieges

## Fall 2016 Winners

Cindy Jin and Sunjoon Lee Anny Patino and Christian Vasquez Asana Choudhury and Jenna Wen Michelle Lee and Nicholas Chew ur name

could

a be he

FOREVER

## Fall 2017 Winners

Alex Yu and Tanmay Khattar James Li Justin Yokota


## Spring 2018 Winners

Eric James Michaud Ziyu Dong Xuhui Zhou

### Fall 2018 Winners

Rahul Arya Jonathan Bodine Sumer Kohli and Neelesh Ramachandran

## Fall 2019 Winners



# **Function Currying**

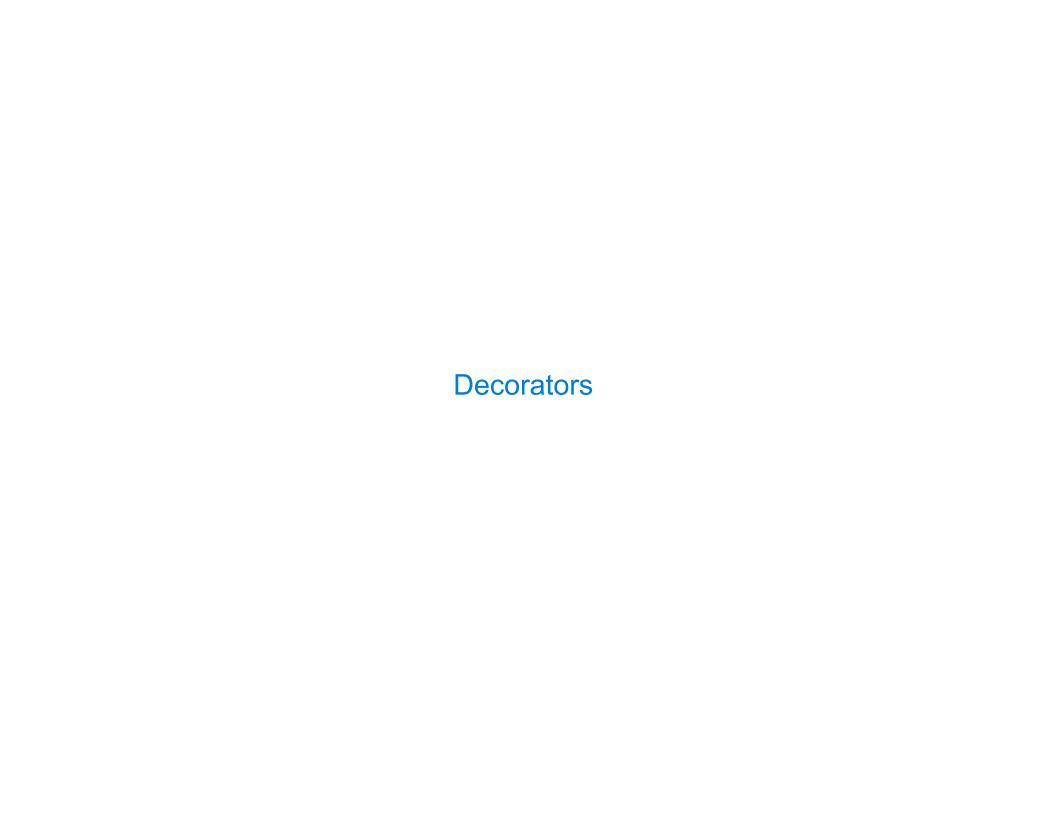
```
def make_adder(n):
    return lambda k: n + k

>>> make_adder(2)(3)
    There's a general
    relationship between
    these functions

(Demo)
```

Curry: Transform a multi-argument function into a single-argument, higher-order function

6



# **Function Decorators**

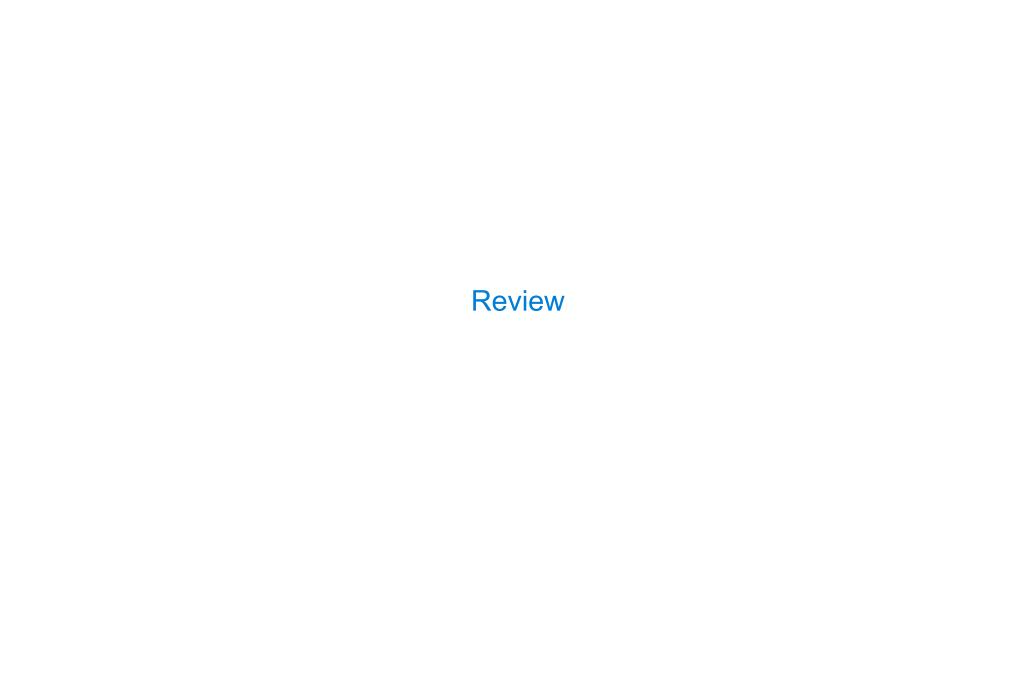
# Function decorator @trace1 def triple(x): return 3 \* x is identical to Why not just def triple(x):

def triple(x):

return 3 \* x

triple = trace1(triple)

use this?



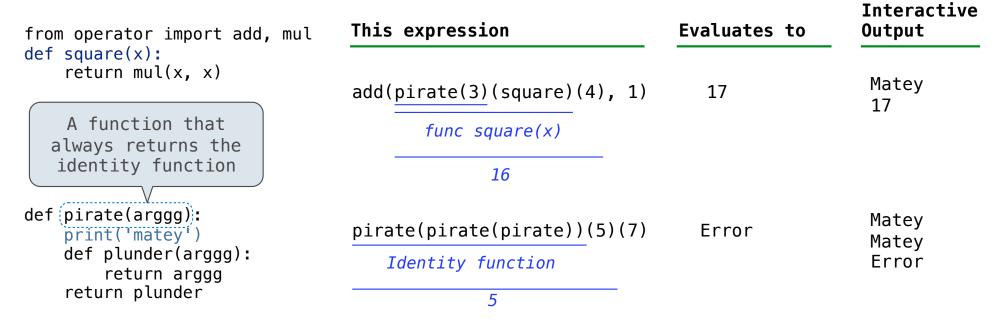
# What Would Python Display?

The print function returns None. It also displays its arguments (separated by spaces) when it is called.

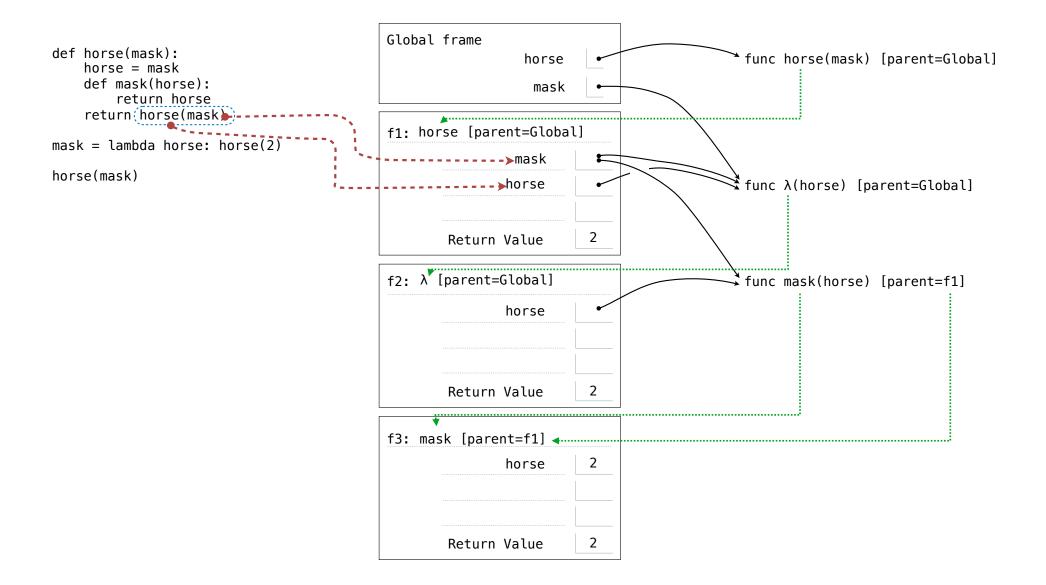
<pre>from operator import add, mul def square(x):     return mul(x, x)</pre>	This expression	<b>Evaluates to</b>	Interactive Output
	5	5	5
A function that takes any argument and returns a	print(5)	None	5
function that returns that arg	<pre>print(print(5))     None</pre>	None	5 None
<pre>def (delay(arg):     print('delayed')     def g():        return (arg)     return q</pre>	delay(delay)()(6)()	6	delayed delayed 6
Names in nested def statements can refer to their enclosing scope	<pre>print(delay(print)()(4))</pre>	None	delayed 4 None

## What Would Python Print?

The print function returns None. It also displays its arguments (separated by spaces) when it is called.



A name evaluates to the value bound to that name in the earliest frame of the current environment in which that name is found.



Implementing Functions

# Implementing a Function

```
def remove(n, digit):
    """Retung alindiaits of non-negative N
                        IT, for some
       231
                        III less than 10.
    >>> remove(231, 3)
    21
                                      + 30
    >>> remove(243132, 2)
    4313
                                     + 200
    111111
                                       231
    kept, digits = 0, 0
                    n > 0
    while
        n, last = n // 10, n % 10
                last != digit
                     l⊗*kept + last*10**digits
                       digits + 1
     231
            digits =
                        kept
    return
```

Read the description

Verify the examples & pick a simple one

Read the template

Implement without the template, then change
your implementation to match the template.
OR

If the template is helpful, use it.

Annotate names with values from your chosen example

Write code to compute the result

Did you really return the right thing?

Check your solution with the other examples

# Implementing a Function

```
def remove(n, digit):
    """Return all digits of non-negative N
                        IT, for some
       231
                        IT less than 10.
    >>> remove(231, 3)
    21
    >>> remove(243132, 2)
    4313
    111111
    kept, digits = 0, 0
    while n > 0
        n, last = n // 10, n % 10
                 last != digit
                        kept/10 +
                                     last
             kept =
                       digits + 1
      21
             digits =
             round(kept * 10 ** (digits-1))
    return
```

Read the description

Verify the examples & pick a simple one

Read the template

Implement without the template, then change your implementation to match the template. **OR** 

If the template is helpful, use it.

Annotate names with values from your chosen example

Write code to compute the result

Did you really return the right thing?

Check your solution with the other examples