



	- 1					1.1
н		ırn	LO.	ΓΩr	na	nts
1 N	Clu		La	וכו		ıııo

A return statement completes the evaluation of a call expression and provides its value:

A return statement completes the evaluation of a call expression and provides its value: $f(x) \ \text{for user-defined function f: switch to a new environment; execute f's body}$

A return statement completes the evaluation of a call expression and provides its value: f(x) for user-defined function f: switch to a new environment; execute f's body return statement within f: switch back to the previous environment; f(x) now has a value

A return statement completes the evaluation of a call expression and provides its value: f(x) for user-defined function f: switch to a new environment; execute f's body return statement within f: switch back to the previous environment; f(x) now has a value Only one return statement is ever executed while executing the body of a function

A return statement completes the evaluation of a call expression and provides its value:

f(x) for user-defined function f: switch to a new environment; execute f's body

return statement within f: switch back to the previous environment; f(x) now has a value

Only one return statement is ever executed while executing the body of a function

def end(n, d):

```
"""Print the final digits of N in reverse order until D is found.

>>> end(34567, 5)

7

6

5
```

A return statement completes the evaluation of a call expression and provides its value:

f(x) for user-defined function f: switch to a new environment; execute f's body

return statement within f: switch back to the previous environment; f(x) now has a value

Only one return statement is ever executed while executing the body of a function

def end(n, d):

"""Print the final digits of N in reverse order until D is found.

>>> end(34567, 5)

>>> end(34567, 5)
7
6
5
"""
while n > 0:
 last, n = n % 10, n // 10
 print(last)

A return statement completes the evaluation of a call expression and provides its value:

f(x) for user-defined function f: switch to a new environment; execute f's body

return statement within f: switch back to the previous environment; f(x) now has a value

Only one return statement is ever executed while executing the body of a function

def end(n, d):

"""Print the final digits of N in reverse order until D is found.

>>> end(34567, 5)

>>> end(34567, 5)
7
6
5
"""
while n > 0:
 last, n = n % 10, n // 10
 print(last)
 if d == last:
 return None

A return statement completes the evaluation of a call expression and provides its value:

f(x) for user-defined function f: switch to a new environment; execute f's body

return statement within f: switch back to the previous environment; f(x) now has a value

Only one return statement is ever executed while executing the body of a function

def end(n, d):


"""Print the final digits of N in reverse order until D is found.


>>> end(34567, 5)

Self-Reference

(Demo)

Returning a Function Using Its Own Name





Let's try to write a function that does the same thing as an if statement.

If Statements and Call Expressions

Let's try to write a function that does the same thing as an if statement.

if _____:

else:

Ι£	Ctatamar	sta and i	vorcoiono
Ш	Statemer	ils and	xpressions

Let's try to write a function that does the same thing as an i	if statement
--	--------------

if _____:

else:

Execution Rule for Conditional Statements:

lf	Statements	and	Call	Expressions

Let's try to write a function that does the same thing as an if statement.

if _____:

else:

Execution Rule for Conditional Statements:

Each clause is considered in order.

lf	Staten	nents	and	Call	Exp	ressi	ons

Let's try to write a function that does the same thing as an if statement.

if ____:

else:

Execution Rule for Conditional Statements:

Each clause is considered in order.

1. Evaluate the header's expression (if present).

Let's try to write a function that does the same thing as an if statement.

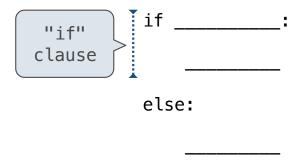
if _			:
			 •
else	:		

Execution Rule for Conditional Statements:

Each clause is considered in order.

- 1. Evaluate the header's expression (if present).
- 2. If it is a true value (or an else header), execute the suite & skip the remaining clauses.

Let's try to write a function that does the same thing as an if statement.

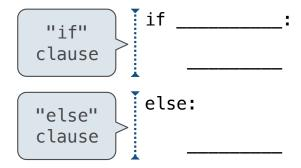


Execution Rule for Conditional Statements:

Each clause is considered in order.

- 1. Evaluate the header's expression (if present).
- 2. If it is a true value (or an else header), execute the suite & skip the remaining clauses.

Let's try to write a function that does the same thing as an if statement.

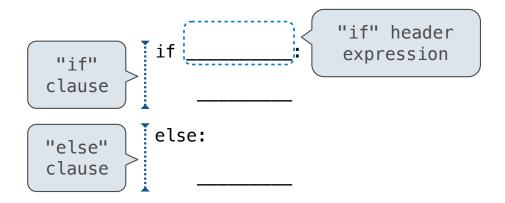


Execution Rule for Conditional Statements:

Each clause is considered in order.

- 1. Evaluate the header's expression (if present).
- 2. If it is a true value (or an else header), execute the suite & skip the remaining clauses.

Let's try to write a function that does the same thing as an if statement.

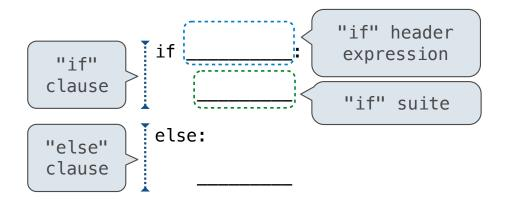


Execution Rule for Conditional Statements:

Each clause is considered in order.

- 1. Evaluate the header's expression (if present).
- 2. If it is a true value (or an else header), execute the suite & skip the remaining clauses.

Let's try to write a function that does the same thing as an if statement.

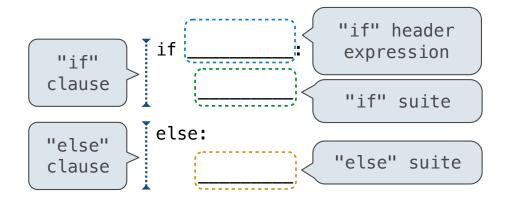


Execution Rule for Conditional Statements:

Each clause is considered in order.

- 1. Evaluate the header's expression (if present).
- 2. If it is a true value (or an else header), execute the suite & skip the remaining clauses.

Let's try to write a function that does the same thing as an if statement.

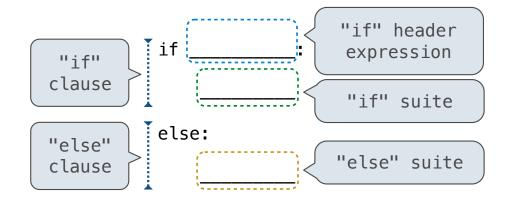


Execution Rule for Conditional Statements:

Each clause is considered in order.

- 1. Evaluate the header's expression (if present).
- 2. If it is a true value (or an else header), execute the suite & skip the remaining clauses.

Let's try to write a function that does the same thing as an if statement.

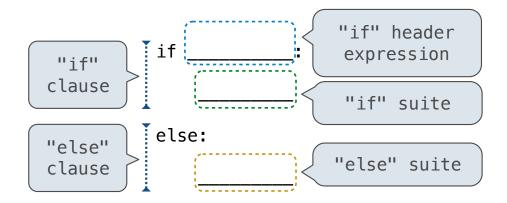


Execution Rule for Conditional Statements:

Each clause is considered in order.

- 1. Evaluate the header's expression (if present).
- 2. If it is a true value (or an else header), execute the suite & skip the remaining clauses.

Let's try to write a function that does the same thing as an if statement.



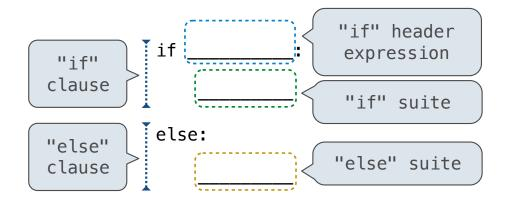
if_(____, ____)

Execution Rule for Conditional Statements:

Each clause is considered in order.

- 1. Evaluate the header's expression (if present).
- 2. If it is a true value (or an else header), execute the suite & skip the remaining clauses.

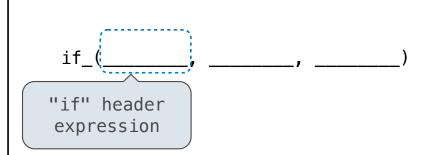
Let's try to write a function that does the same thing as an if statement.



Execution Rule for Conditional Statements:

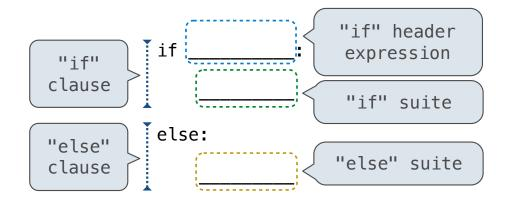
Each clause is considered in order.

- 1. Evaluate the header's expression (if present).
- 2. If it is a true value (or an else header), execute the suite & skip the remaining clauses.



U

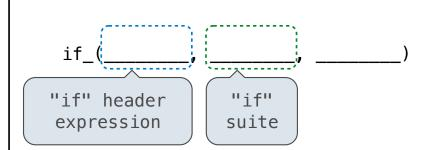
Let's try to write a function that does the same thing as an if statement.




Execution Rule for Conditional Statements:

Each clause is considered in order.

- 1. Evaluate the header's expression (if present).
- 2. If it is a true value (or an else header), execute the suite & skip the remaining clauses.



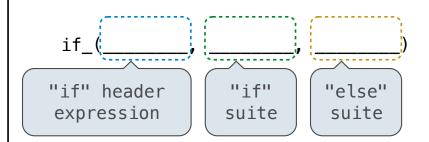
Let's try to write a function that does the same thing as an if statement.



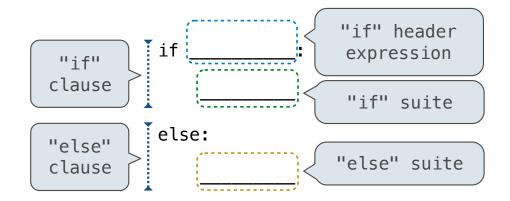
Execution Rule for Conditional Statements:

Each clause is considered in order.

- 1. Evaluate the header's expression (if present).
- 2. If it is a true value (or an else header), execute the suite & skip the remaining clauses.



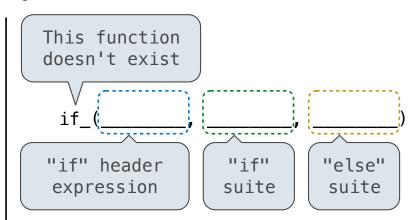
Let's try to write a function that does the same thing as an if statement.



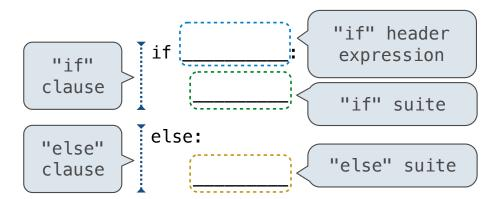
Execution Rule for Conditional Statements:

Each clause is considered in order.

- 1. Evaluate the header's expression (if present).
- 2. If it is a true value (or an else header), execute the suite & skip the remaining clauses.



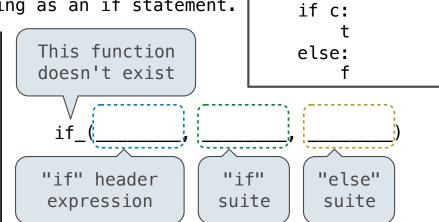
Let's try to write a function that does the same thing as an if statement.



Execution Rule for Conditional Statements:

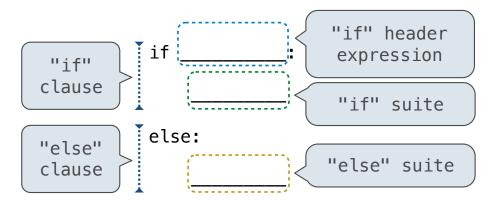
Each clause is considered in order.

- 1. Evaluate the header's expression (if present).
- 2. If it is a true value (or an else header), execute the suite & skip the remaining clauses.



def if_(c, t, f):

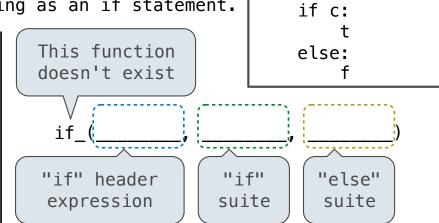
Let's try to write a function that does the same thing as an if statement.



Execution Rule for Conditional Statements:

Each clause is considered in order.

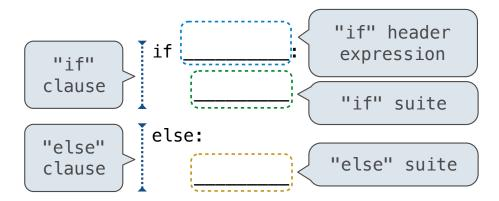
- 1. Evaluate the header's expression (if present).
- 2. If it is a true value (or an else header), execute the suite & skip the remaining clauses.



def if_(c, t, f):

Evaluation Rule for Call Expressions:

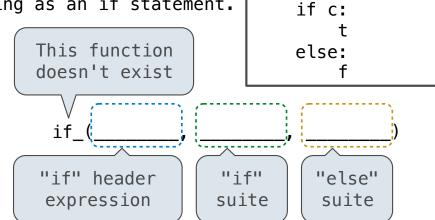
Let's try to write a function that does the same thing as an if statement.



Execution Rule for Conditional Statements:

Each clause is considered in order.

- 1. Evaluate the header's expression (if present).
- 2. If it is a true value (or an else header), execute the suite & skip the remaining clauses.

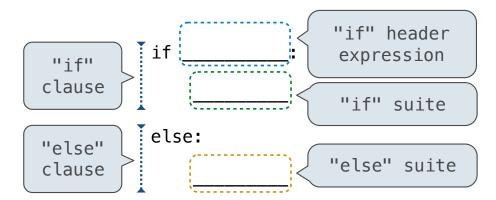


def if_(c, t, f):

Evaluation Rule for Call Expressions:

1. Evaluate the operator and then the operand subexpressions

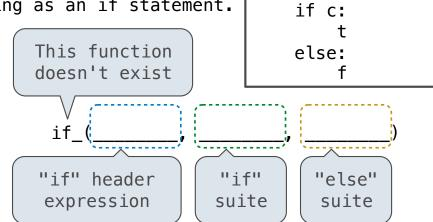
Let's try to write a function that does the same thing as an if statement.



Execution Rule for Conditional Statements:

Each clause is considered in order.

- 1. Evaluate the header's expression (if present).
- 2. If it is a true value (or an else header), execute the suite & skip the remaining clauses.



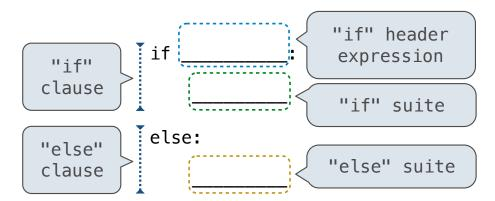
def if_(c, t, f):

Evaluation Rule for Call Expressions:

- 1. Evaluate the operator and then the operand subexpressions
- 2. Apply the function that is the value of the operator to the arguments that are the values of the operands

If Statements and Call Expressions


Let's try to write a function that does the same thing as an if statement.



Execution Rule for Conditional Statements:

Each clause is considered in order.

- 1. Evaluate the header's expression (if present).
- 2. If it is a true value (or an else header), execute the suite & skip the remaining clauses.
 (Demo)

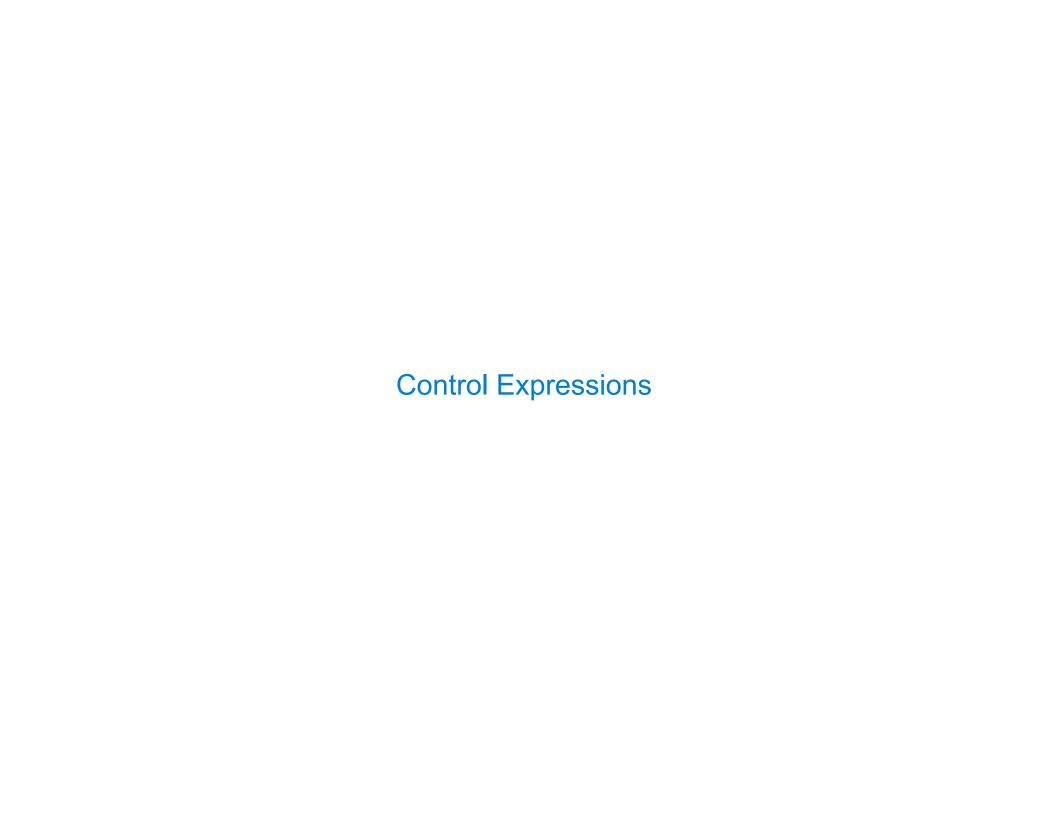


def if_(c, t, f):

Evaluation Rule for Call Expressions:

- 1. Evaluate the operator and then the operand subexpressions
- 2. Apply the function that is the value of the operator to the arguments that are the values of the operands

8



Logical Operators	

To evaluate the expression <left> and <right>:

To evaluate the expression <left> and <right>:

Evaluate the subexpression <left>.

To evaluate the expression <left> and <right>:

- Evaluate the subexpression <left>.
- 2. If the result is a false value \mathbf{v} , then the expression evaluates to \mathbf{v} .

To evaluate the expression <left> and <right>:

- 1. Evaluate the subexpression <left>.
- 2. If the result is a false value \mathbf{v} , then the expression evaluates to \mathbf{v} .
- 3. Otherwise, the expression evaluates to the value of the subexpression <right>.

To evaluate the expression <left> and <right>:

- Evaluate the subexpression <left>.
- 2. If the result is a false value \mathbf{v} , then the expression evaluates to \mathbf{v} .
- 3. Otherwise, the expression evaluates to the value of the subexpression <right>.

To evaluate the expression <left> or <right>:

To evaluate the expression <left> and <right>:

- Evaluate the subexpression <left>.
- 2. If the result is a false value \mathbf{v} , then the expression evaluates to \mathbf{v} .
- 3. Otherwise, the expression evaluates to the value of the subexpression <right>.

To evaluate the expression <left> or <right>:

1. Evaluate the subexpression <left>.

To evaluate the expression <left> and <right>:

- Evaluate the subexpression <left>.
- 2. If the result is a false value \mathbf{v} , then the expression evaluates to \mathbf{v} .
- 3. Otherwise, the expression evaluates to the value of the subexpression <right>.

To evaluate the expression <left> or <right>:

- 1. Evaluate the subexpression <left>.
- 2. If the result is a true value \mathbf{v} , then the expression evaluates to \mathbf{v} .

To evaluate the expression <left> and <right>:

- Evaluate the subexpression <left>.
- 2. If the result is a false value \mathbf{v} , then the expression evaluates to \mathbf{v} .
- 3. Otherwise, the expression evaluates to the value of the subexpression <right>.

To evaluate the expression <left> or <right>:

- 1. Evaluate the subexpression <left>.
- 2. If the result is a true value \mathbf{v} , then the expression evaluates to \mathbf{v} .
- 3. Otherwise, the expression evaluates to the value of the subexpression <right>.

To evaluate the expression <left> and <right>:

- 1. Evaluate the subexpression <left>.
- 2. If the result is a false value \mathbf{v} , then the expression evaluates to \mathbf{v} .
- 3. Otherwise, the expression evaluates to the value of the subexpression <right>.

To evaluate the expression <left> or <right>:

- 1. Evaluate the subexpression <left>.
- 2. If the result is a true value \mathbf{v} , then the expression evaluates to \mathbf{v} .
- 3. Otherwise, the expression evaluates to the value of the subexpression <right>.

(Demo)

A conditional expression has the form

11

A conditional expression has the form

<consequent> if if consequent> else <alternative>

A conditional expression has the form

Evaluation rule:

A conditional expression has the form

- 2. If it's a true value, the value of the whole expression is the value of the <consequent>.

A conditional expression has the form

- 2. If it's a true value, the value of the whole expression is the value of the <consequent>.
- 3. Otherwise, the value of the whole expression is the value of the <alternative>.

A conditional expression has the form

- 2. If it's a true value, the value of the whole expression is the value of the <consequent>.
- 3. Otherwise, the value of the whole expression is the value of the <alternative>.

```
>>> x = 0
>>> abs(1/x if x != 0 else 0)
0
```